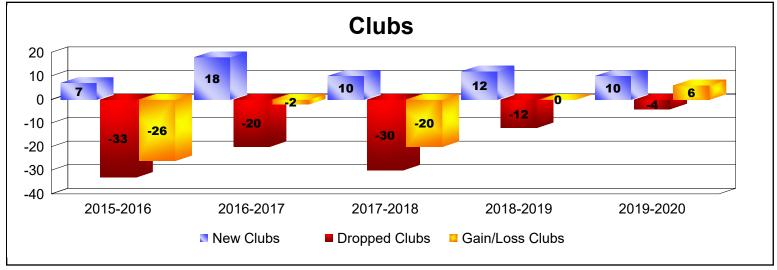
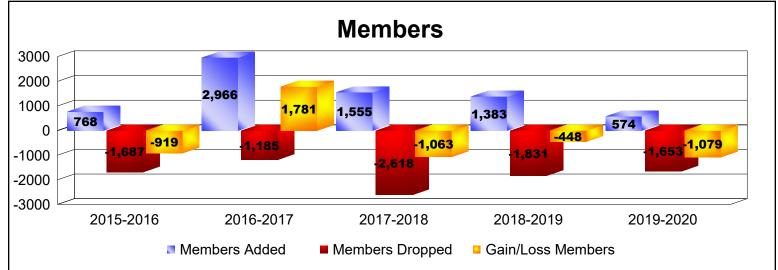
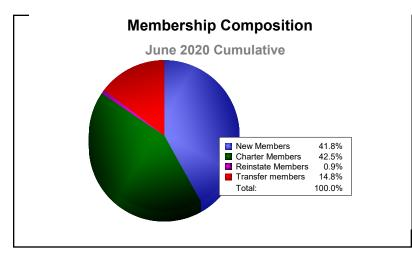
District 316 D

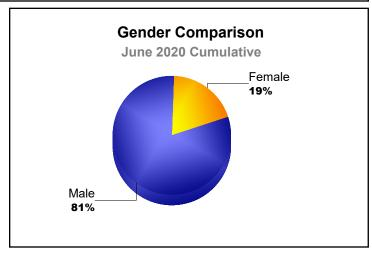
As of June 2020 Cumulative

Year	New Clubs	Dropped Clubs	Gain/ Loss Clubs	New Members	Charter Members	Reinstate Members	Transfer Members	Total Member Added	Total Members Dropped	Gain/ Loss Members
2015-2016	7	-33	-26	535	182	45	6	768	-1687	-919
2016-2017	18	-20	-2	2285	518	77	86	2966	-1185	1781
2017-2018	10	-30	-20	1116	267	162	10	1555	-2618	-1063
2018-2019	12	-12	0	193	681	119	390	1383	-1831	-448
2019-2020	10	-4	6	240	244	5	85	574	-1653	-1079
Average	11	-20	-8	874	378	82	115	1449	-1795	-346









MBR0065 Page 1 of 1 7/7/2020 3:45:26AM